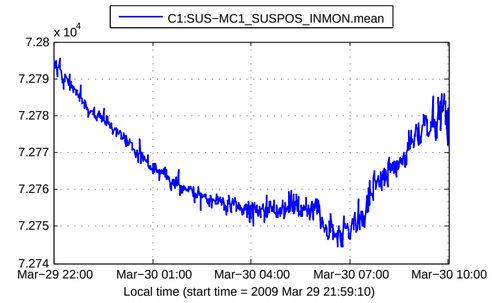
C1:SUS−MC1_SUSPOS_INMON.mean
x 10^4
7.28
7.279
7.278
7.277
7.276
7.275
7.274
Mar−29 22:00
Mar−30 01:00
Mar−30 04:00
Mar−30 07:00
Mar−30 10:00
Local time (start time = 2009 Mar 29 21:59:10)

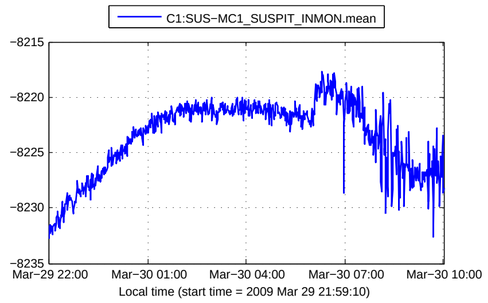
C1:SUS−MC1_SUSPIT_INMON.mean
−8215
−8220
−8225
−8230
−8235
Mar−29 22:00
Mar−30 01:00
Mar−30 04:00
Mar−30 07:00
Mar−30 10:00
Local time (start time = 2009 Mar 29 21:59:10)

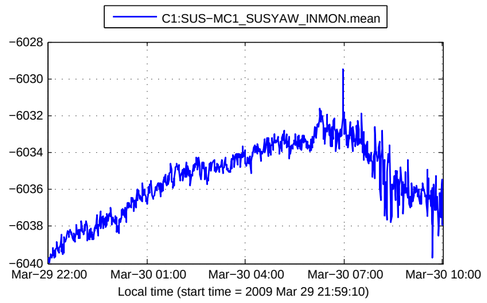
C1:SUS−MC1_SUSYAW_INMON.mean
−6028
−6030
−6032
−6034
−6036
−6038
−6040
Mar−29 22:00
Mar−30 01:00
Mar−30 04:00
Mar−30 07:00
Mar−30 10:00
Local time (start time = 2009 Mar 29 21:59:10)

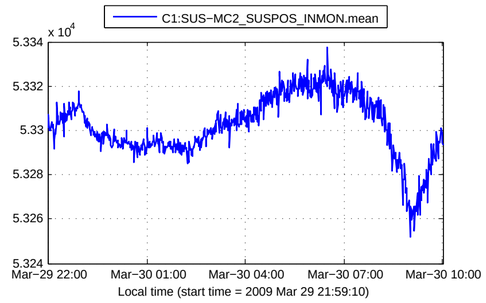
C1:SUS−MC2_SUSPOS_INMON.mean
x 10^4
5.334
5.332
5.33
5.328
5.326
5.324
Mar−29 22:00
Mar−30 01:00
Mar−30 04:00
Mar−30 07:00
Mar−30 10:00
Local time (start time = 2009 Mar 29 21:59:10)

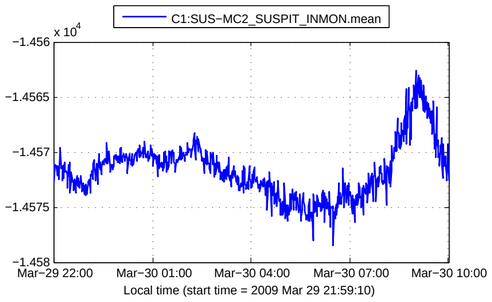
C1:SUS−MC2_SUSPIT_INMON.mean
x 10^4
−1.456
−1.4565
−1.457
−1.4575
−1.458
Mar−29 22:00
Mar−30 01:00
Mar−30 04:00
Mar−30 07:00
Mar−30 10:00
Local time (start time = 2009 Mar 29 21:59:10)

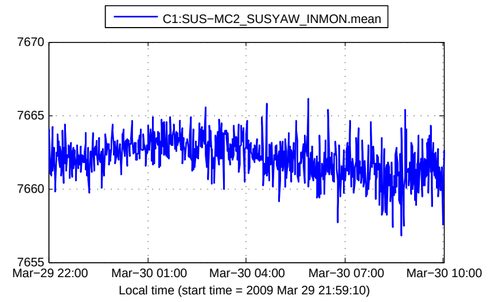
C1:SUS−MC2_SUSYAW_INMON.mean
7670
7665
7660
7655
Mar−29 22:00
Mar−30 01:00
Mar−30 04:00
Mar−30 07:00
Mar−30 10:00
Local time (start time = 2009 Mar 29 21:59:10)

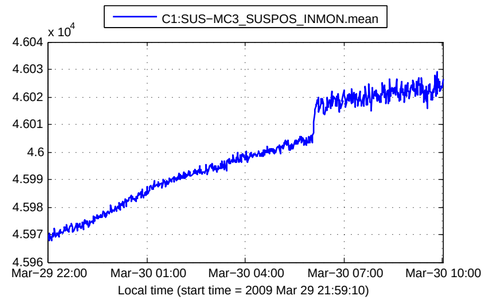
C1:SUS−MC3_SUSPOS_INMON.mean
x 10^4
4.604
4.603
4.602
4.601
4.6
4.599
4.598
4.597
4.596
Mar−29 22:00
Mar−30 01:00
Mar−30 04:00
Mar−30 07:00
Mar−30 10:00
Local time (start time = 2009 Mar 29 21:59:10)

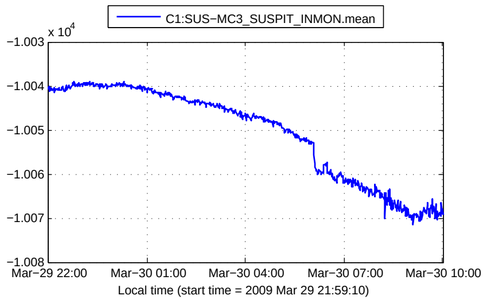
C1:SUS−MC3_SUSPIT_INMON.mean
x 10^4
−1.003
−1.004
−1.005
−1.006
−1.007
−1.008
Mar−29 22:00
Mar−30 01:00
Mar−30 04:00
Mar−30 07:00
Mar−30 10:00
Local time (start time = 2009 Mar 29 21:59:10)

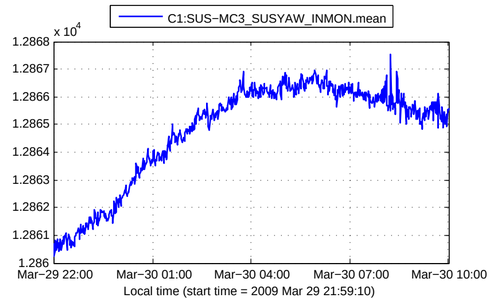
C1:SUS−MC3_SUSYAW_INMON.mean
x 10^4
1.2868
1.2867
1.2866
1.2865
1.2864
1.2863
1.2862
1.2861
1.286
Mar−29 22:00
Mar−30 01:00
Mar−30 04:00
Mar−30 07:00
Mar−30 10:00
Local time (start time = 2009 Mar 29 21:59:10)

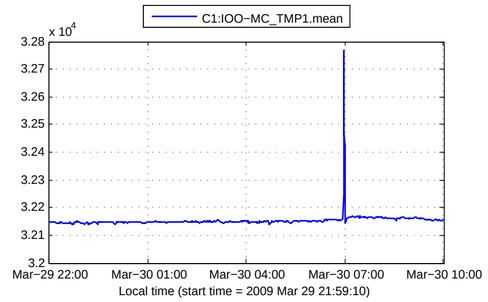
C1:IOO−MC_TMP1.mean
x 10^4
3.28
3.27
3.26
3.25
3.24
3.23
3.22
3.21
3.2
Mar−29 22:00
Mar−30 01:00
Mar−30 04:00
Mar−30 07:00
Mar−30 10:00
Local time (start time = 2009 Mar 29 21:59:10)

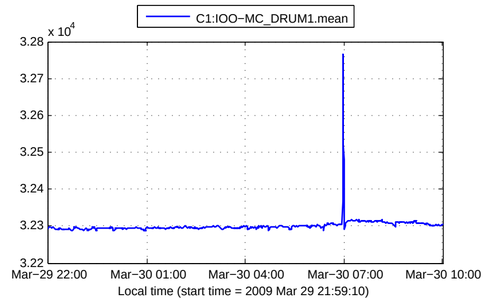
C1:IOO−MC_DRUM1.mean
x 10^4
3.28
3.27
3.26
3.25
3.24
3.23
3.22
Mar−29 22:00
Mar−30 01:00
Mar−30 04:00
Mar−30 07:00
Mar−30 10:00
Local time (start time = 2009 Mar 29 21:59:10)

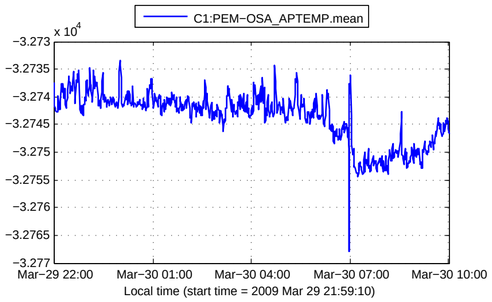
C1:PEM−OSA_APTEMP.mean
x 10^4
−3.273
−3.2735
−3.274
−3.2745
−3.275
−3.2755
−3.276
−3.2765
−3.277
Mar−29 22:00
Mar−30 01:00
Mar−30 04:00
Mar−30 07:00
Mar−30 10:00
Local time (start time = 2009 Mar 29 21:59:10)

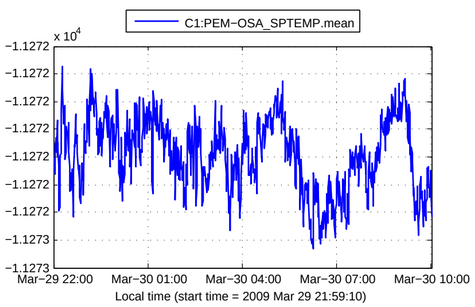
C1:PEM−OSA_SPTEMP.mean
x 10^4
−1.1272
−1.1272
−1.1272
−1.1272
−1.1272
−1.1272
−1.1272
−1.1273
−1.1273
Mar−29 22:00
Mar−30 01:00
Mar−30 04:00
Mar−30 07:00
Mar−30 10:00
Local time (start time = 2009 Mar 29 21:59:10)